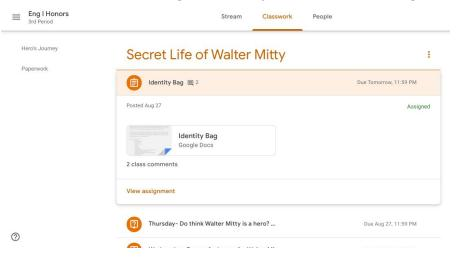
Turning in work on Google Classroom:

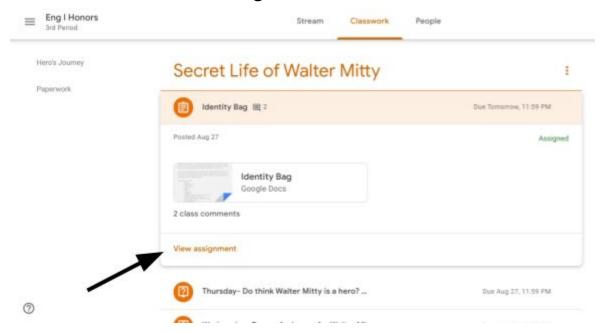
1. Go to the "Classwork" tab on Google Classroom.



2. Click on the assignment you are turning in.



3. Click on the "View Assignment" link.

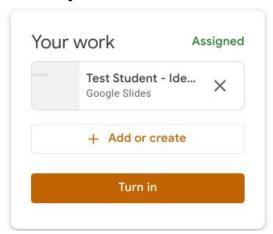


4. On the right hand side of the screen, there is a box labeled "Your Work."



- a. If the teacher has a doc, slide, or sheet for you to fill out it will be hyperlinked in that box and labeled with your name.
- b. If not, you can click on the "+ Add or create" and upload a picture or anything else (Word Doc, doc, slides, powerpoint, pdf, etc).

5. When you're done, click on "Turn in"!



a. This automatically shares it with your teacher, so no need to share your work or send an email!